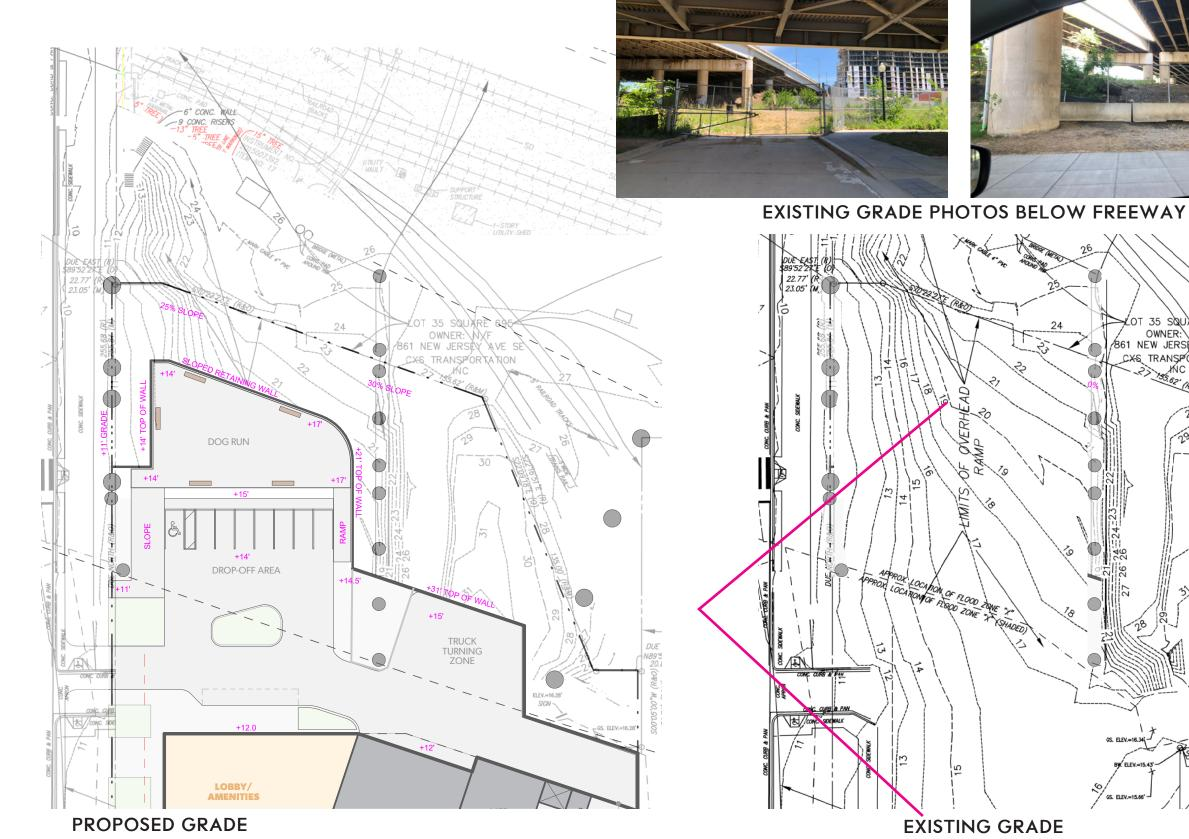
DOG PARK **EXISTING AND PROPOSED GRADES**

WCSmith



EXISTING GRADE

EAD.


JERH

Å

ETMITS, 2

N P A

DOG PARK DESIGN NOT FINAL AND SUBJECT TO DDOT REVIEW



LOT 35 SQUARE 695 OWNER: NXF 861 NEW JERSEV VE SE CXS TRANSPORTATION CXS TRANSPORTATION CXS TRANSPORTATION 24 -29 30 \bigcirc SI -GS. ELEV.=16.28' SIGN -EDGE OF ASPHALT 65. ELEV.=16.28 GS. ELEV.=16.34 S89'78'14"W-1R&O) GS. ELEV.=16.12 -BW. ELEV.=16.01 32.01'-(R&M)

COMMISSIO

District of Columbia CASE NO.21-12

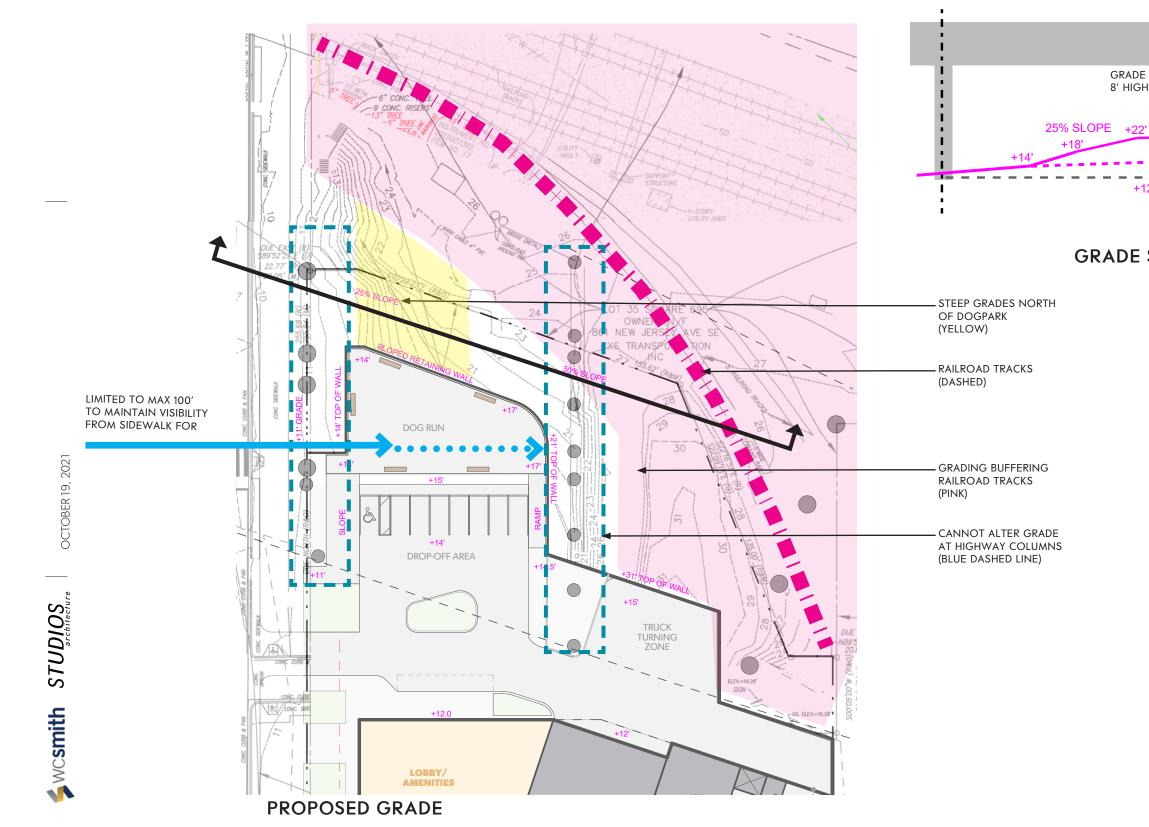
EXHIBIT NO.20B

1 FV --- 16 22

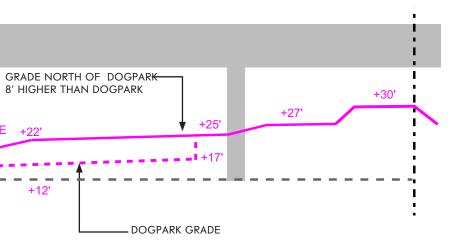
GS. ELEV.=15.6

ZONING

DOG PARK **GRADING CONSTRAINTS**



DOG PARK DESIGN NOT FINAL AND SUBJECT TO DDOT REVIEW



GRADE SECTION NORTH OF DOGPARK

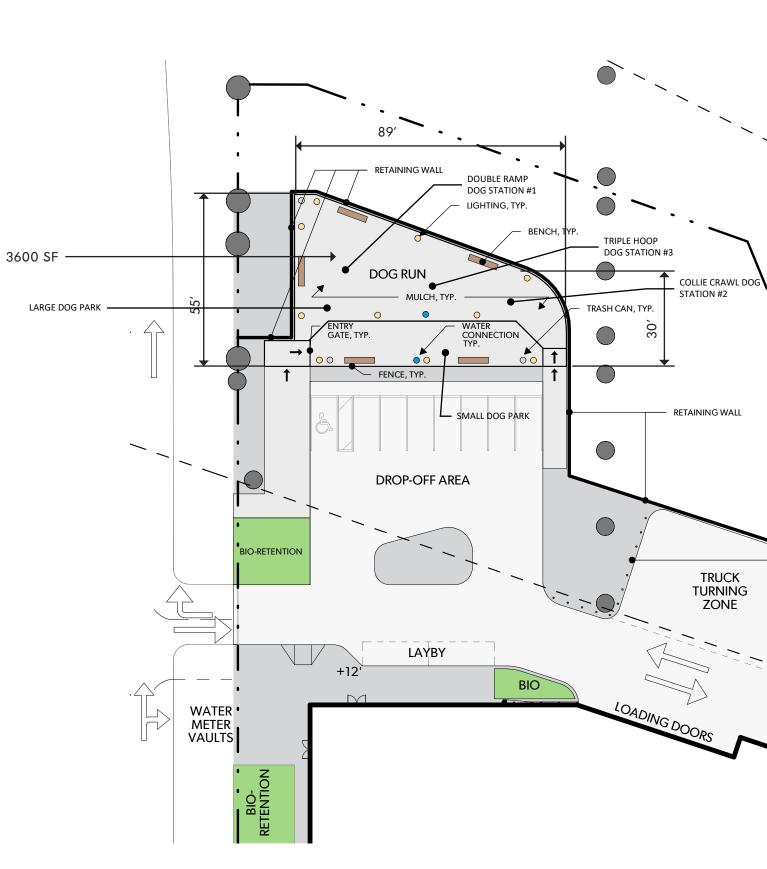
+12'

DOG PARK DESIGN DETAIL

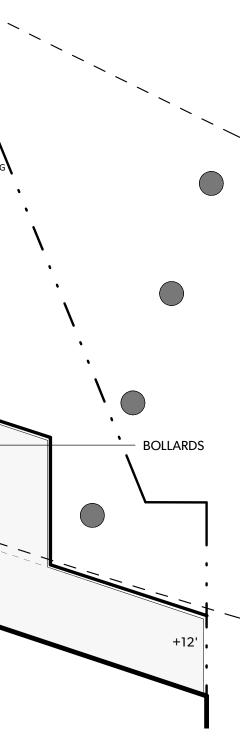


SQUARE 695 - DESIGN REVIEW


1/32" = 1'-0" (



DOG PARK DESIGN NOT FINAL AND SUBJECT TO DDOT REVIEW



DOG PARK FENCING AND FURNISHINGS



NOT TO SCALE

NOT TO SCALE

L0620

DOG PARK DESIGN NOT FINAL AND SUBJECT TO DDOT REVIEW



7 L0630



Of the many acorn globes that found their way onto the city streets of North America in the early 20th century, the shape of the K118 Washington was perhaps the most widely used. Because of its pleasant, well balanced shape, the K118 Washington is one of our most popular ornamental luminaires.



orative Rin

onal accessory hat adds to the historical

ook of the traditional

optional acce

ased on the original

Westinghouse design. This accurate reproduction of

a historical design graces the streets of numerous cities and towns.

colors.

olors.

K118 Washington globe -

wailable in all KingCoatⁿ

K118 DECORATIVE OPTIONS













Finials - F#1, F#2, F#3 Many decorative finials are available to modify the

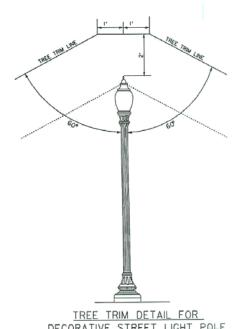
Rotolock[™] Globe Mounting

Ensures a precise bug/water seal of globe to capital as well as allowing easy twist turn access. Not available with Glass Globes.

POST TOP

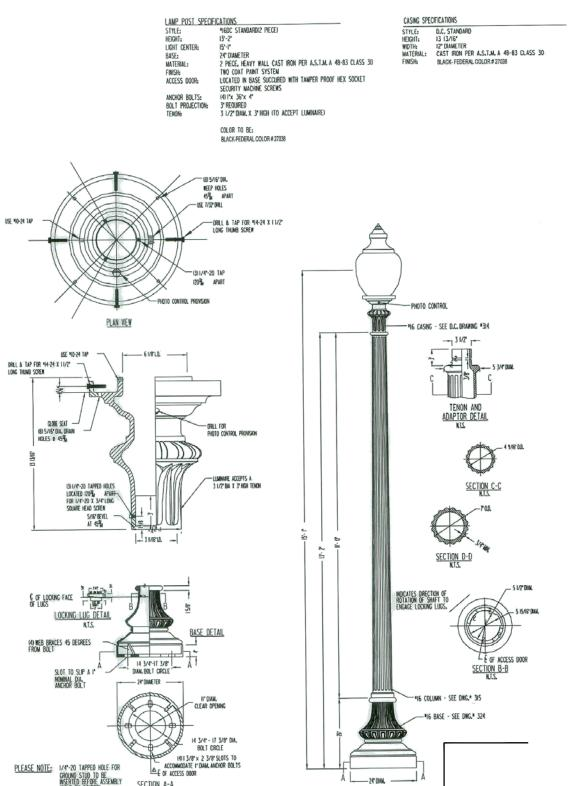
FEATURES

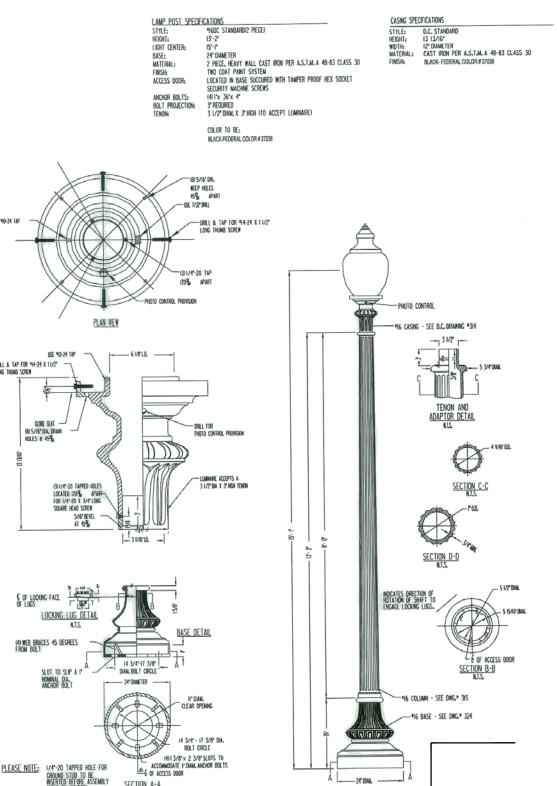
Visit scgrp.com for specification information. 6

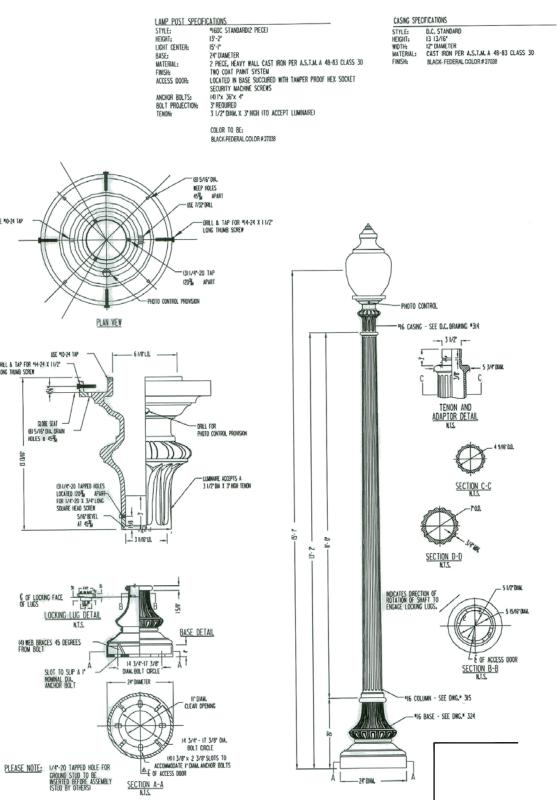


DECORATIVE STREET LIGHT POLE

STYLE: HEIGHT: FINISH: ACCESS DOOR:







SQUARE 695 - DESIGN REVIEW





DOG PARK DESIGN NOT FINAL AND SUBJECT TO DDOT REVIEW

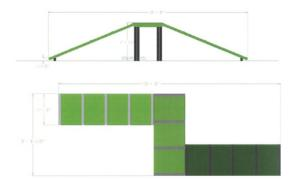
DOG PARK **PLAY FEATURES**



Designed specifically for smaller parks, the Dachshund Double Ramp is similar to the Whippet Walk, but with offset ramps for more fun and challenge. With a maximum height of two feet, this component is ideal for beginners to dog agility and is appropriate for dogs of all sizes and abilities. Standard colors are Green/Black or Red/Blue with custom color options are available as well. All walking surfaces are highly textured with our exclusive PawsGrip™ polyurea coating for traction.



Top and Side Views:







Highly textured PawsGrip ™ coating for maximum slip resistance

Free of perforations and/or step strips

Dimensions: 120"L x 15.5"W x 25"H

DOG-ON-IT-PARKS 4818 Evergreen Way Ste 250 Everett, WA 98203 P: 877-348-3647 www.dog-on-it-parks.com

```
Refer to installation manual for
  more detailed specifications
Copyright 2016
```



A dual-function and space saving play component that offers both a tunnel and a jump. Featuring durable (and eco-friendly!) HDPE plastic planks with alternating durable (and eco-mendy) hore exclusive to Dog-ON-It-Parks. The routed wavy planks allow light into the interior so even a dog new to agility tunnels will feel more comfortable. Standard colors are Green or Red with custom colors available as well.



Views:



CC5502 COLLIE CRAWL

Durable, bi-color HDPE plastic with routed dog paws

Heavy wall aluminum posts and vandal resistant hardware

Standard Colors: Green or Red

Dimensions: 19.5"L x 19"W x 26.5"H

DOG-ON-IT-PARKS 4818 Evergreen Way Ste 250 Everett, WA 98203 P: 877-348-3647

www.dog-on-it-parks.com

Refer to installation manual for more detailed specifications

Copyright 2016



available as well.



Views:





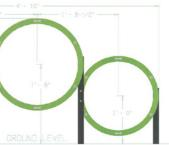
OCTOBER 19, 2021

DOG PARK DESIGN NOT FINAL AND SUBJECT TO DDOT REVIEW



Designed specifically for smaller parks, the Husky Triple Hoop offers two jump options for smaller dogs and one for their medium sized friends. Featuring eco-friendly and durable three-layered HDPE plastic, heavy wall aluminum uprights and vandal resistant stainless-steel hardware, this is an affordable, space saving component. Standard colors are Green or Red with custom colors







Interior Hoop Diameters: Small (14"), Medium (17"), and Large (20 $^{\prime\prime}$)

Paw and bone details aid in depth perception

Rust-proof aluminum posts with UV stable black powdercoat

Dimensions: 58" L x 4" W x 50" H

DOG-ON-IT-PARKS 4818 Evergreen Way Ste 250 Everett, WA 98203 P: 877-348-3647

Refer to installation manual for more detailed specifications

Copyright 2016

